


### RENOLIT ALKORPLAN TOUCH/CERAMICS/2000/3000

Reinforced pool membrane for on site lining





With RENOLIT ALKORPLAN this won't happen ...!

No more detached mosaic tiles.

No more black joints.

No more flaking paintwork.

No matter what your garden looks like RENOLIT ALKORPLAN allows you to create an unique, customised area just for you.

RENOLIT ALKORPLAN RENOLIT ALKORPLAN 2



3 RENOLIT ALKORPLAN RENOLIT ALKORPLAN 4



The ideal lining for both commercial and residential pools









Many hotel pools, Olympic pools or aquatic park pools in Europe have **RENOLIT ALKORPLAN** liners installed in them, as apart from requiring minimum maintenance, they guarantee complete water-tightness and it is possible to install them in half the time it takes to install other systems.

- It can be installed on any surface.
- Clean installation, with no noise and in half the time it takes to install other liners.
- It requires practically no maintenance.
- No matter the size and shape of the pool.

5 RENOLIT ALKORPLAN 6











100% SAFE

reinforced laminate available in exclusive

designs to decorate at the same time as

laminate, with highly resistant pigments

and durable plasticisers designed to last in



# **RENOLIT ALKORPLAN** TOUCH

### Are you aware of **RENOLIT ALKORPLAN TOUCH?**



The reinforced membrane ALKORPLAN TOUCH fulfills the two fundamental objectives of a swimming pool:

- 1 Assure a completely watertight structure.
- 2 The most beautiful finish possible.

The reinforced membrane is the most visible element and will make your pool absolutely unique and exclusive.

RENOLIT ALKORPLAN TOUCH protects your garden and home against possible flooding by pool water. Even if the substructure is cracked, the water will always remain where it should be ... in the pool.

In addition, the relief designs of RENOLIT ALKORPLAN TOUCH give character to any pool and allow you to create a unique and individual space in your garden.

# RENOLIT ALKORPLAN TOUCH







# Reinforced liner with exclusive 3D designs and prints, inspired by nature


You will turn your home into a haven of design and character

**RENOLIT ALKORPLAN TOUCH** is the first reinforced membrane with a heavily riven stone finish. At 2mm thick it is the strongest and most resistant liner in the market. The imaginative design of the liner makes it the most appropriate element for adding

The imaginative design of the liner makes it the most appropriate element for addin a personal note to your pool and making your home a unique place.

The **TOUCH** liners emulate nature through adding a simulated stone finish to exotic baths, adding personality and singularity to the pools in which they are used, making each pool unique.

You will have a unique and exclusive pool!



15 RENOLIT ALKORPLAN RENOLIT ALKORPLAN 16




















It looks like... but isn't!


RENOLIT ALKORPLAN CERAMICS, a 2mm embossed pool liner for swimming pools with the aesthetic appeal and texture of the mosaic tiled designs of Greek Myths.

With the most careful aesthetics and with many advantages over any existing pool liner in the market:

- Guaranteed watertight.
- Quick and easy installation compared to glass mosaic tiling.
- No fallen tiles or crumbling grout.
- Minimum maintenance.
- The 2mm thickness creates a more durable and resilient membrane.
- Easy to weld with an immaculate finish.



### **RENOLIT ALKORPLAN CERAMICS Selene**




RENOLIT ALKORPLAN CERAMICS Width Thickness Ref.
Selene 1.65 m 2 mm 35617203

Selene, moon white, will captivate those who contemplate its celestial waters as the colour of the sky on a summer day.



### RENOLIT ALKORPLAN CERAMICS Etna







Etna RENOLIT ALKORPLAN CERAMICS Width Thickness Ref. With sober and elegant nuances, Etna makes the pools spectacular and formidable.




### **RENOLIT ALKORPLAN CERAMICS Sofia**



Sofia RENOLIT ALKORPLAN CERAMICS Width Thickness Ref. Of a totally new colour in the world of swimming pools, it offers a delicate and subtle turquoise spectacle.

# RENOLIT ALKORPLAN CERAMICS

### **RENOLIT ALKORPLAN CERAMICS Atenea**







Of an intense blue, so warm, so deep and so ours. Atenea gives the water a shine and a unique hue.

### **RENOLIT ALKORPLAN2000 White**









RENOLIT ALKORPLAN2000	Width	Thickness	Ref.
White	1.65 m	1.5 mm	35216202
White	2.05 m	1.5 mm	35216201
White Non-Slip	1.65 m	1.8 mm	81116501

Pools that are crystal clear, luminous, fresh, and always elegant, to allow you to enjoy the sun and the summer.

41 RENOLIT ALKORPLAN RENOLIT ALKORPLAN 42

# **RENOLIT ALKORPLAN2000 Sand**









RENOLIT ALKORPLAN2000	Width	Thickness	Ref.	
Sand	1.65 m	1.5 mm	35216210	
Sand	2.05 m	1.5 mm	35216211	
Sand Non-Slip	1.65 m	1.8 mm	81116505	

Relax in your crystal clear, lukewarm pool as if you were on an exotic, remote, tropical beach.

# **RENOLIT ALKORPLAN2000 Light Blue**



# **RENOLIT ALKORPLAN2000 Adriatic Blue**









RENOLIT ALKORPLAN2000	Width	Thickness	Ref.
Adriatic Blue	1.65 m	1.5 mm	35216203
Adriatic Blue	2.05 m	1.5 mm	35216207
Adriatic Blue Non-Slip	1.65 m	1.8 mm	81116502

The deep blue of the Mediterranean in colourful, effervescent pools for making the most of the summer.

# RENOLIT ALKORPLAN2000 Caribbean Green









Exotic pools, with crystal clear Caribbean like waters that invite you to break with routine and stress.

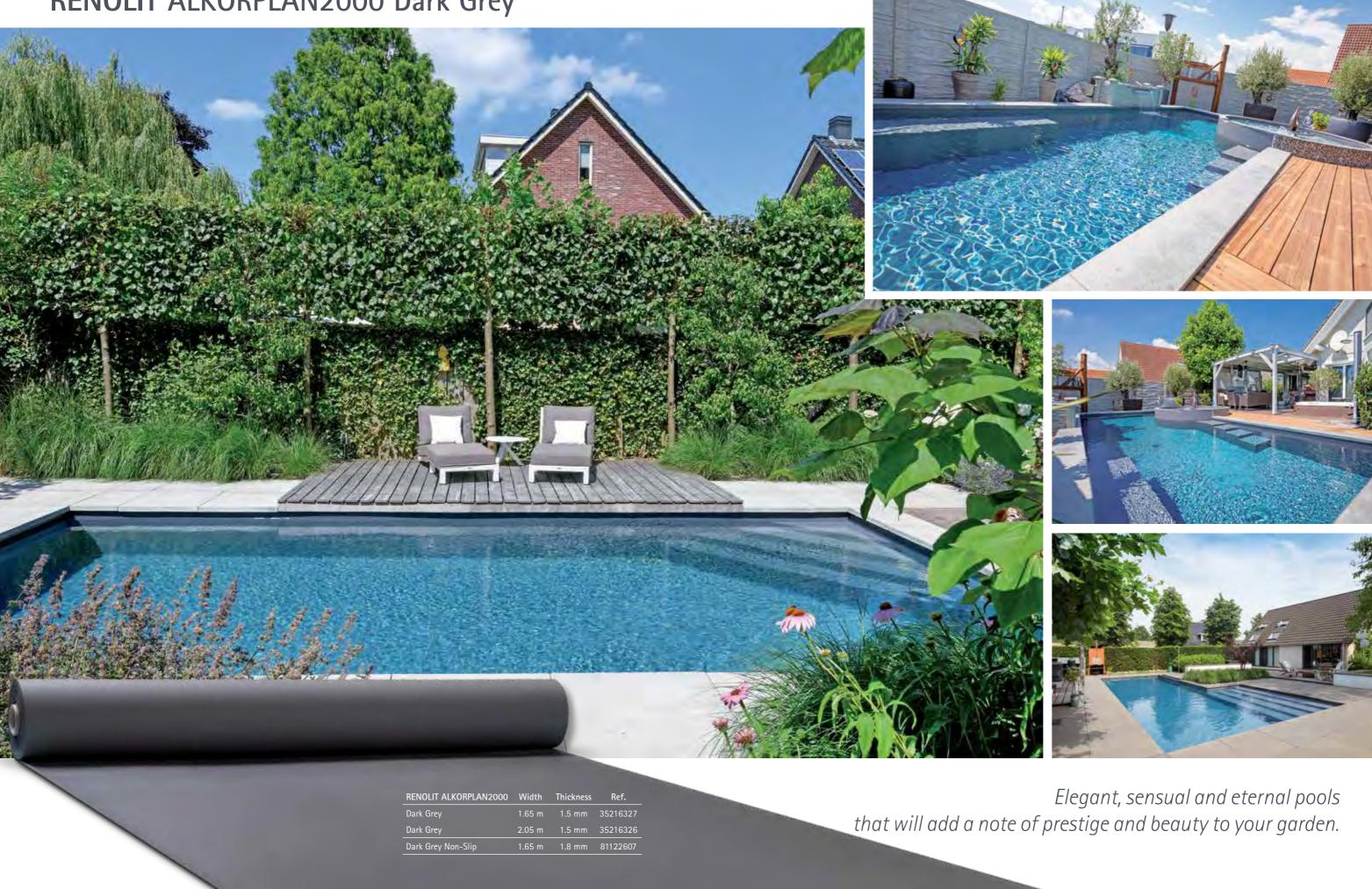
# **RENOLIT ALKORPLAN2000 Light Grey**




51 RENOLIT ALKORPLAN 52

Light Grey Non-Slip

# **RENOLIT ALKORPLAN2000 Dark Grey**



# RENOLIT ALKORPLAN3000 Persia Blue







RENOLIT ALKORPLAN3000 Width Thickness Ref. 1.65 m 1.5 mm 35417217

Classic pools that always look good are always the best choice.

### **RENOLIT ALKORPLAN3000 Persia Sand**









RENOLIT ALKORPLAN3000 Width Thickness

Pools with soft, elegant colours that give off light and harmony, making bathing a treat for the senses.

# **RENOLIT** ALKORPLAN3000 Bysance Blue Elegant, distinguished pools that invite you to bathe in them, RENOLIT ALKORPLAN3000 Width Thickness Ref. 1.65 m 1.5 mm 35417209 transmit wellbeing and never go out of fashion.

### **RENOLIT ALKORPLAN3000 Carrara**










RENOLIT ALKORPLAN3000 Width Thickness Ref. 1.65 m 1.5 mm 35417214 Happy pools with bluish tones and elegant prints, perfect for pool shells with irregular shapes or those with flaws.

# **RENOLIT ALKORPLAN3000 Marble**









RENOLIT ALKORPLAN3000 Width Thickness

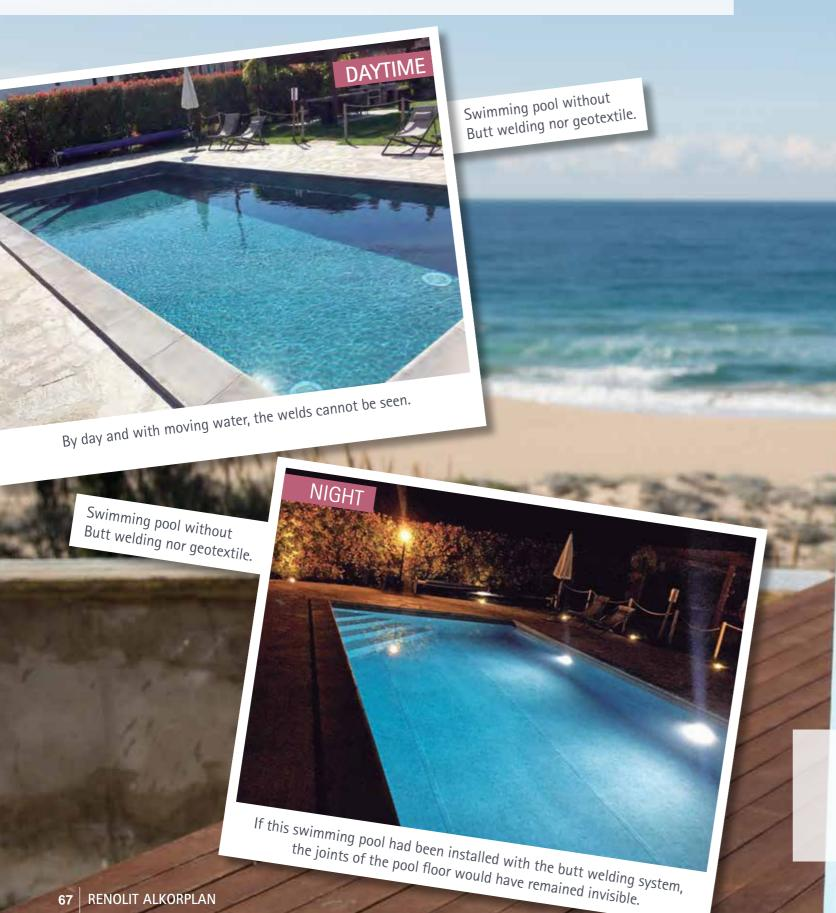
Deep blue pools with spectacular glints that attract all gazes, making bathing a pleasure.



### **Butt welding**

RENOLIT recommends to practice the Butt Welding on the pool floor on TOUCH and CERAMICS membranes for an impeccable finish of your pool.

Aesthetically, especially in swimming pools made with RENOLIT ALKORPLAN TOUCH or RENOLIT ALKORPLAN CERAMICS membranes with Butt welding in the pool floor, the welds become practically invisible.



NOT ALL **GEOTEXTILES ARE** THE SAME!!

# NOT **ALL GEOTEXTILES ARE** THE SAME!!

RENOLIT ALKORPLUS geotextile is made of blue polypropylene, which is rot-proof, and always marked with the RENOLIT ALKORPLUS brand.

### Advantages:

- 1 The fungicide treatment prevents the proliferation of bacteria under the membrane.
- 2 The geotextile disguises any small imperfection that may exist in the structure of the substrate under the membrane.
- 3 Adds a much more comfortable feel for the bather.
- 4 Helps to maintain the temperature of the
- 5 Plays a key role in the butt welding system.



RENOLIT ALKORPLAN geotextile is an exclusive RENOLIT fungicide felt that is installed under the membrane to protect it from any irregularities that the surface of the pool may have and make the bathers steps more comfortable.

Reference	Width (m)
81006005	1.50 *
81006006	1.65
81006007	2.00

<sup>\*</sup>Specific for butt welding.

The **RENOLIT ALKORPLAN** geotextile is one of the essential elements for the butt welding.

### Advice for conserving your RENOLIT ALKORPLAN liner



### Carry out a daily test to ensure the the chlorine level is 1ppm and that the pH is between 7.0-7.6



If you disinfect your swimming pool with chlorine or with a salt electrolysis machine it is essential than the level of the chlorine is 1ppm and the pH level is between 7.0 and 7.6.

If you disinfect with bromide the level should be 1ppm and the pH level between 7 and 8. Excessive use of bromide can cause the liner to become brown in colour.



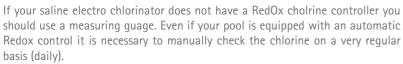


### If the pool has a salt chlorinator you must add stabilizer at the beginning of the season



The chlorine generated by the saline electro chlorinator is stronger than normal chlorine.

To dilute add 30ppm of a isocyanuric acid stabilizer at the beginning of the swimming pool season and check daily that level of chlorine at 1ppm and the pH between 7.0 and 7.6.



This prevents the chlorinator producing more chlorine than neccesary, which could bleach the liner and irritate eyes.





### It is necessary that the TA level is maintained between 100 and 175ppm



TA (total alkalinity) represents the water's capacity for neutralising acids. A balanced TA level keeps pH from fluctuating and getting out of control. A TA level under 100 ppm turns water corrosive. Damage to the liner would be irreversible.

We recommend checking the PA level weekly or after rainfall.





### Protect your swimming pool in summer and winter and do not empty it



Swimming pools are built to be full of water. They should not be left empty for long periods of time.

In the summer keep the water level constant.

In winter protect skimmers and filter systems against frost. Ask a pool specialist for the best winter treatment to keep the water in perfect condition the following season. Above all cover the swimming pool in winter.





### Water from wells, or of unknown origin should be analysed and, if necessary, treated before it is used to fill or top up the pool



If the water does not come for the mains supply or from a guaranteed tanker it is very probable that the water will contain diluted metals such as iron, copper

These minerals can react with the chemical products and produce stains on the liner.

If this happens ask a specialist to carry out a treatment with RENOLIT ALKORPLUS Antistain.







### No chemical products should come into direct contact with the liner



The correct and safest way of introducing any chemical product into the swimming pool is by using the skimmer with the circulation pump working.

If it is powder, granules or liquid and it is required to be put directly into the swimming pool, it must be diluted before in a bucket of water, and poured into different areas of the swimming pool. The circulation pump must always be in use to prevent concentration of a product in one area.

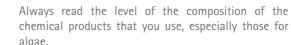
Avoid the use of floating dispensers because they can spend too much time in the same position and can bleach the liner.







### Do not use chemical products which contain copper



Some anti-algae products contain copper sulphate, these should be avoided.

Use anti- algae with a quaternary ammonia base. These are the best products for your hair and your skin. If by accident you have used a product containing copper, you should apply RENOLIT ALKORPLUS Antistain.







### Avoid a build up of dirt and calcareous deposits on the waterline

The lacquer that protects the RENOLIT ALKORPLAN laminate will repel dirt; however, low maintenance and high bathing loads will accelerate the build up of waterline deposits.

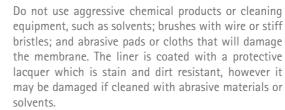
Regular cleaning of the waterline with RENOLIT ALKORCLEAN applied with a sponge or cloth will prevent the build up of grease and scale and avoid permanent staining.







### Never use abrasive tools or aggressive cleaning products



RENOLIT ALKORCLEAN is an ideal and efficient cleaner for your liner. It may be ordered though your Swimming Pool Specialist.





RENOLIT ALKORPLAN RENOLIT ALKORPLAN | 70



RENOLIT Belgium N.V. Industriepark De Bruwaan 43 9700 Oudenaarde – Belgium Phone: +32 55 33 98 14 Fax: +32 55 31 86 58

e-mail: renolit.belgium@renolit.com

RENOLIT Nordic A/S Naverland 31 2600 Glostrup – Denmark Phone: +45 43 64 46 33 Fax: +45 43 64 46 38

e-mail: renolit.nordic@renolit.com

RENOLIT France SASU Roissypôle - Le Dôme 5 rue de la Haye - BP 10943 95733 Roissy CDG Cedex - France Phone: +33 141 84 30 26 Fax: +33 149 47 07 39

e-mail: renolitfrance-piscine@renolit.com

RENOLIT SE, Germany Horchheimer Str. 50 67547 Worms

Phone: +49 6241 268039-0 e-mail: schwimmbad@renolit.com

RENOLIT Magyarország Kft. Hegyalja út 7-13 1016 Budapest - Hungary Phone: +36 1 457 81 64 Fax: +36 1 457 81 60

e-mail: renolit.hungary@renolit.com

OOO RENOLIT-Rus, Russia BP "Rumyantsevo" block V, office 414 V Kievskoye shosse 22 km, pos. Moskovskiy, h.4, bld. 2

108811 Moscow

Phone: +7 495 995 1615 Fax:+7 495 995 1614 e-mail: info@renolit.ru

RENOLIT ISTANBUL

Ağaoğlu My Office İş Merkezi Barbaros Mah. Çiğdem Sok. No:1 Kat: 5 Daire: 24 34746 Ataşehir İstanbul

Office: +90 216 688 42 90/91/92

Fax: +90 216 688 42 93

e-mail: burak.karaagac@renolit.com

This document substitutes and annuls any other that has been previously published on the same subject.

The colours shown in this catalogue can vary from the original. **RENOLIT** reserves the right to change colours and designs. RENOLIT Italia srl Via Uruguay 85 35127 Padova – Italy Phone: +39 049 099 47 22 Fax: +39 049 870 05 50 e-mail: renolit.italia@renolit.com

RENOLIT Polska sp. z o.o. ul. Szeligowska 46 – Szeligi 05–850 Ozarów Mazowiecki – Poland

Phone: +48 22 722 30 87 Fax: +48 22 722 47 20

e-mail: renolit.polska@renolit.com

RENOLIT Portugal, unipessoal, Lda. Parque Industrial dos Salgados da Póvoa Apartado 101 2626-909 Póvoa de Santa Iria - Portugal

Phone: +351 219 568 306 Fax: +351 219 568 315

e-mail: renolit.portugal@renolit.com

RENOLIT Ibérica, S.A. (SPAIN & EXPORT) Ctra. del Montnegre, s/n 08470 Sant Celoni (Barcelona) – Spain Phone: SPAIN: +34 93 848 42 08 Phone: ExPORT: +34 938 48 42 40

Fax: +34 93 867 55 17 e-mail: piscinas@renolit.com

RENOLIT Ibérica, S.A. (Andalucía) Calle Progreso nº 8

11130 Chiclana de la Frontera (Cádiz) - Spain

Phone: +34 956 71 19 39 e-mail: piscinas@renolit.com

UK sales RENOLIT Ibérica s.A. c/o G.G. Tomkinson Ltd.
The Willows, Pattenden Lane
Marden, Kent TN12 9QJ - UK
Phone: +44 7387 158288
e-mail: Jb@jbinlimbo.co.uk

RENOLIT India PVT.LTD.

9, Vatika Business Centre, Vatika Atrium, III Floor, Block-B, Sector 53, Golf Course Road,

Gurgaon 122002 - India Phone : + 91 124 4311267 Fax : + 91 124 4311100

e-mail: alok.marwaha@renolit.com

www.renolit.com/swimmingpool www.alkorplan.info www.renolit-alkorplan-touch.com

